Bus Access

From Kansai Airport (KIX) to Awaji Yumebutai

Step 1: Kansai Airport 🔶 Kobe Sannomiya

At Airport Terminal 1
Go to Bus Stop No. 6

At Airport Terminal 2
Go to Bus Stop No. 4

Airport Terminal 1 → Bus Stop no. 6



- Go to Ticket Window C to buy bus ticket to "Kobe Sannomiya"
- Ticket machine only accepts Japanese Yen.







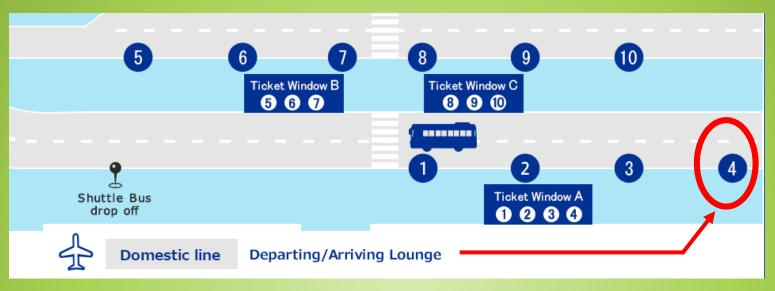
Airport Terminal 1 → Bus Stop no. 6



- Go to Bus Stop no. 6 to wait for the bus to "Kobe Sannomiya".
- Some buses may stop at "Rokko Island" before arriving at "Kobe Sannomiya". There is no need to get off.
- Takes around 60 75 mins



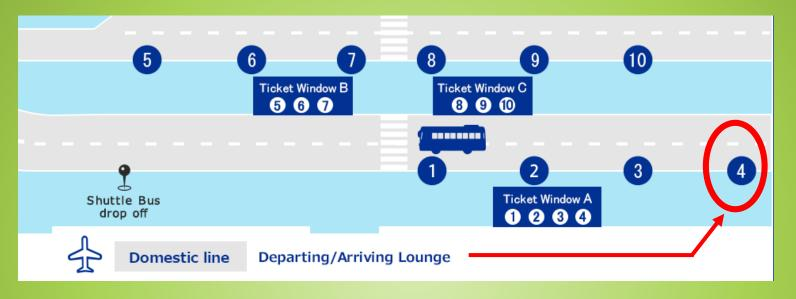
Airport Terminal 2 → Bus Stop no. 4



- Go to Ticket Window A to purchase bus ticket to "Kobe Sannomiya"
- Ticket machine only accepts Japanese Yen.



Airport Terminal 2 \rightarrow Bus Stop no. 4



- Go to Bus Stop no. 4 to wait for the bus to "Kobe Sannomiya".
- Some buses may stop at "Rokko Island" before arriving at "Kobe Sannomiya". There is no need to get off.
- Takes around 60 75 mins

Step 2: Kobe Sannomiya 子 Awaji Yumebutai


- After arrived at Sannomiya, follow this map to the Sannomiya Bus Terminal (三宮バスターミナル)
- Get bus ticket to Awaji Yumebutai (淡路夢舞台)

Airport Bus Stop



Sannomiya Bus Terminal (Ground Floor)


Step 2-1: Get off at Airport Bus Stop




Step 2-2: Walk to Sannomiya Bus Terminal



Step 2-3: Walk across the street to Sannomiya Bus Terminal



Step 2-4: Enter the Sannomiya Bus Terminal



Step 2-5: Highway Bus ticket to "Awaji Yumebutai"



- Buy ticket for "Awaji-Yumebutai 淡路夢舞台 (Adult: 930 JPY / Child: 470 JPY)
- Wait at Bus Stop No. 4
- Takes around 45 min
- Get off at "Awaji Yumebutai Mae"
- Bus Timetable: http://www.yumebutai.co.jp/access/pdf/bus_timetable_sannomiya.pdf

See you at Awaji Yumebutai!